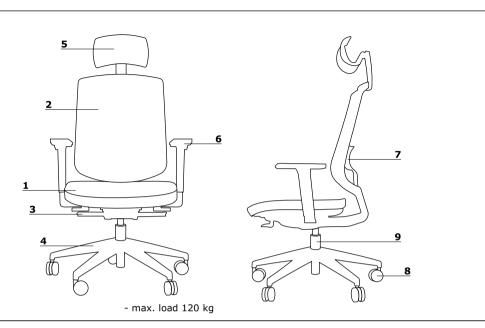
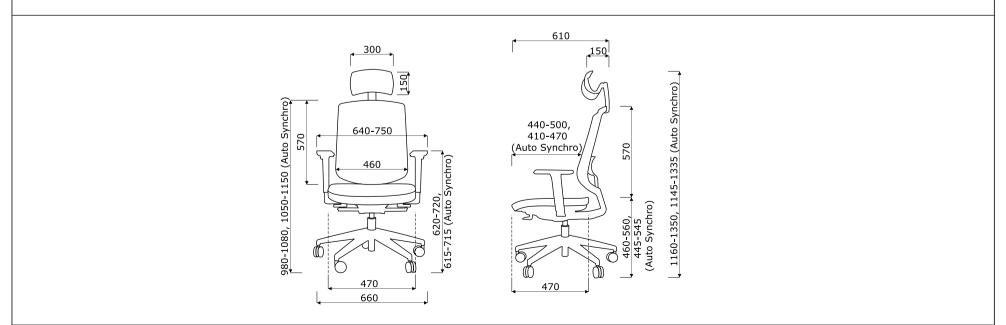
Technical specification

- **1 Seat** moulded foam, density of 66 kg/m3, 55 mm thick; upholstered, sliding
- 2 Backrest mesh in Runner colours
- **3 Mechanism** Auto Synchro; OPTION WITH EXTRA CHARGE - Synchro Pro
- **4 Base** 5-star, polypropylene, Ø=680 mm, h=124 mm; OPTION WITH EXTRA CHARGE - 5-star, polished aluminium, Ø=680 mm, h=124 mm
- 5 OPTION WITH EXTRA CHARGE headrest black mesh
- 6 OPTIONS WITH EXTRA CHARGE:
- •armrest 2D V3 polyurethane, colour: black
- •armrest 3D V3 polyurethane, colour: black
 7 OPTION WITH EXTRA CHARGE manual height adjustable (60 mm) lumbar support
- 8 Castors Ø65 mm, for soft floors PP+PA,
- colour: black; OPTION WITH EXTRA CHARGE for hard floors PP+PA, colour: black
- 9 Actuator steal gas spring; adjustment range 100 mm; colour: chrome or black



Dimensions (mm)



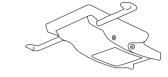
Sava

mdd.eu

Mechanism

AUTO SYNCHRO

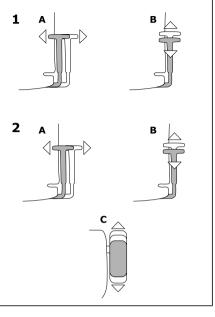
- •synchronized automated regulation chair back press mechanism
- •designed for usage 45 and 120kg
- •allows the backrest to tilt from 0° to
- 18° and the seat to tilt from 0° to
- 4,5° at the same time
- •it is possible to lock the backrest
- only in the 0° position
- seat depth adjustment range 100 mm, possibility to lock in 11 different positions



Armrests

1 Adjustable armrest - 2D-V3

- •width adjustment (A)
- height adjustment (B)
- **2** Adjustable armrest 3D-V3
- width adjustment (A)
- •height adjustment (B)
- depth adjustment (width adjustment inwards) (C)



mdd.eu

SYNCHRO PRO

- •tilt angle of the backrest 25° and the seat 10°
- designed for usage 45 and 120kg
- •additional seat and backrest tilt of 3°
- •3 blocking positions of the backrest
- •Anti shock system
- adjustment of lateral tensionseat depth adjustment range 100 mm,

possibility to lock in 11 different positions